


Introductory sub-table (I)(a)

Name of the Company:		SANGUINE MEDIA LIMITED	
Scrip Code, Name of the scrip, class of security:		531898 EQUITY	
Quarter ended:		31st March, 2014	
Partly paid-up shares:-		No. of partly paid-up shares	As a % of total no. of partly paid-up shares
Held by promoter/promoter group	0	0	0
Held by public	0	0	0
Total - D	0	0	0
Outstanding convertible securities:-		No. of outstanding securities	As a % of total no. of outstanding convertible securities
Held by promoter/promoter group	0	0	0
Held by public	0	0	0
Total - E	0	0	0
Warrants:-		No. of warrants	As a % of total no. of warrants
Held by promoter/promoter group	0	0	0
Held by public	0	0	0
Total - F	0	0	0
Total paid-up capital of the company, assuming full conversion of warrants and convertible securities (Grand Total (A+B+C)+D+E+F)		114100000	0
			100



Statement Showing Shareholding Pattern of SANGUINE MEDIA LIMITED

SCRIPT CODE: 531898			Table (I)(a)		31st March, 2014			
Category code	Category of Shareholder	Number of Share holders	Total number of shares	Number of shares held in dematerialized form	Total shareholding as a percentage of total number of shares		Shares Pledged or otherwise encumbered	
(I)	(II)	(III)	(IV)	(V)	As a percentage of (A+B) ¹	As a percentage of (A+B+C)	Number of shares	As a percentage (IX)= (VIII)/(IV)*100
(A)	Shareholding of Promoter and Promoter Group ²				(VI)	(VII)	(VIII)	
1	Indian							
(a)	Individuals/ Hindu Undivided Family	1	1000	1000	0.00	0.00	0	0.00
(b)	Central Government/ State Government(s)	0	0	0	0.00	0.00	0	0.00
(c)	Bodies Corporate	0	0	0	0.00	0.00	0	0.00
(d)	Financial Institutions/ Banks	0	0	0	0.00	0.00	0	0.00
(e)	Any Others(Specify)	0	0	0	0.00	0.00	0	0.00
(e-i)		0	0	0	0.00	0.00	0	0.00
(e-ii)		0	0	0	0.00	0.00	0	0.00
	Sub Total(A)(1)	1	1000	1000	0.00	0.00	0	0.00
2	Foreign							
a	Individuals (Non-Residents Individuals/ Foreign Individuals)	0	0	0	0.00	0.00	0	0.00
b	Bodies Corporate	0	0	0	0.00	0.00	0	0.00
c	Institutions	0	0	0	0.00	0.00	0	0.00
d	Any Others(Specify)	0	0	0	0.00	0.00	0	0.00
d-i		0	0	0	0.00	0.00	0	0.00
d-ii		0	0	0	0.00	0.00	0	0.00
	Sub Total(A)(2)	0	0	0	0.00	0.00	0	0.00
	Total Shareholding of Promoter and Promoter Group (A)= (A)(1)+(A)(2)	1	1000	1000	0.00	0.00	0	0.00




(B) Public shareholding									
1 Institutions									
(a)	Mutual Funds/ UTI	0	0	0	0.00	0.00	0	0.00	
(b)	Financial Institutions / Banks	0	0	0	0.00	0.00	0	0.00	
(c)	Central Government/ State Government(s)	1	4100	4100	0.00	0.00	0	0.00	
(d)	Venture Capital Funds	0	0	0	0.00	0.00	0	0.00	
(e)	Insurance Companies	0	0	0	0.00	0.00	0	0.00	
(f)	Foreign Institutional Investors	0	0	0	0.00	0.00	0	0.00	
(g)	Foreign Venture Capital Investors	0	0	0	0.00	0.00	0	0.00	
(h)	Any Other (specify)	0	0	0	0.00	0.00	0	0.00	
(h-i)	STRATEGIC INVESTOR	0	0	0	0.00	0.00	0	0.00	
	Sub-Total (B)(1)	1	4100	4100	0.00	0.00	0	0.00	
B 2 Non-institutions									
(a)	Bodies Corporate	155	90153783	90153783	79.01	79.01	0	0.00	
(b)	Individuals								
I	Individuals - i. Individual shareholders holding nominal share capital up to Rs 1 lakh	2626	4246770	4242600	3.72	3.72	0	0.00	
II	ii. Individual shareholders holding nominal share capital in excess of Rs. 1 lakh.	271	17150665	17092065	15.03	15.03	0	0.00	
(c)	Qualified Foreign Investor	0	0	0	0.00	0.00	0	0.00	
(d)	Any Other (specify)	0	0	0	0.00	0.00	0	0.00	
	(a) N.R.I. (Repat & Non-Repat.)	26	397270	397270	0.35	0.35	0	0.00	
	(b) Foreign Corporate Bodies	1	100	100	0.00	0.00	0	0.00	
	(c) Trust	0	0	0	0.00	0.00	0	0.00	
	(d) Hindu Undivided Family	125	2146312	2146312	1.88	1.88	0	0.00	
	(f) Employee	0	0	0	0.00	0.00	0	0.00	
	(h) Clearing Members	0	0	0	0.00	0.00	0	0.00	
	Sub-Total (B)(2)	3204	114094900	114032130	100.00	100.00	0	0.00	
(B)	Total Public Shareholding (B)=(B)(1)+(B)(2)	3205	114099000	114036230	100.00	100.00	0	0.00	
	TOTAL (A)+(B)	3206	114100000	114037230	100.00	100.00	0	0.00	
(C) Shares held by Custodians and against which Depository Receipts have been issued									
1	Promoter and Promoter Group	0	0	0	0.00	0.00	0	0.00	
2	Public	0	0	0	0.00	0.00	0	0.00	
	Sub-Total (C)	0	0	0	0.00	0.00	0	0.00	
	GRAND TOTAL (A)+(B)+(C)	3206	114100000	114037230	100.00	100.00	0	0.00	


Place CHENNAI
Date 07/04/2014

For SANGUINE MEDIA LIMITED

Director



Sr.No	Notes
1	
2	
3	
4	
5	
6	
7	
8	
9	


D. Arjun

SANGUINE MEDIA LIMITED

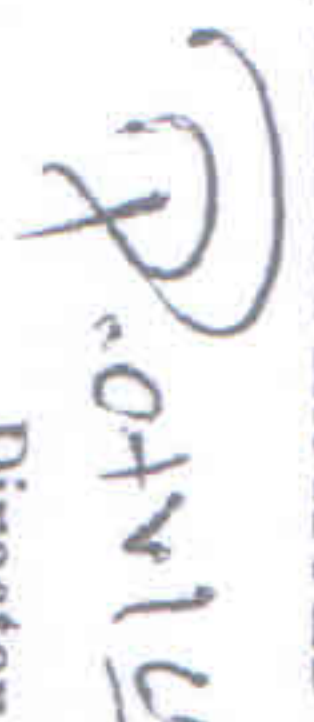
(1)(b) Statement showing holding of securities (including shares, warrants, convertible securities) of persons belonging to the category "Promoter and Promoter Group"

Sr. No.	Name of the shareholder	Details of Shares held			Encumbered shares (*)			Details of warrants			Details of convertible securities			Total shares (including underlying shares assuming full conversion of warrants and convertible securities) as a % of diluted share capital
		Number of shares held	As a % of grand total (A) +(B) +(C)	No.	As a %	As a % of grand total (A)+(B)+(C) of sub-clause (I)(a)	No. of warrants held	As a % of total number of warrants of the same class	Number of convertible securities held	As a % of total number of convertible securities of the same class				
(i)	(ii)	(iii)	(iv)	(v)	(vi)=(v)/(iii)*	(vii)	(viii)	(ix)	(x)	(xi)			(xii)	
1	Kumar Raichand Madan	1000	0.00	0	0.00	0.00	0.00	0.00	0.00	0.00			0.00	
	Total													

(*) The term "encumbrance" has the same meaning as assigned to it in regulation 28(3) of the SAST Regulations, 2011

Place CHENNAI
Date 07/04/2014

For SANGUINE MEDIA LIMITED


 P. Othman
 Director



SANGUINE MEDIA LIMITED


(1)(c)(i) Statement showing holding of securities (including shares, warrants, convertible securities) of persons belonging to the category "Public" and holding more than 1% of the total number of shares

Sr. No.	Name of the shareholder	Number of shares	Shares as a percentage of total number of shares {i.e., Grand Total (A)+(B)+(C) indicated in Statement at para (1)(a) above}	Details of warrants				Details of convertible securities		Total shares (including underlying shares assuming full conversion of warrants and convertible securities) as a % of diluted share capital
				No. of warrants held	As a % total number of warrants of the same class	Number of convertible securities held	As a % total number of convertible securities of the same class			
	Individual									
1	SHRIRAM CREDIT COMPANY LIMITED	8120000	7.11	0.00	0.00	0.00	0.00			7.11
2	RELIGARE FINVEST LTD	7334285	6.43	0.00	0.00	0.00	0.00			6.43
3	DHANLAXMI COTEX LTD.	5914629	5.18	0.00	0.00	0.00	0.00			5.18
4	YANTRA NATURAL RESOURCES LIMITED	5400000	4.73	0.00	0.00	0.00	0.00			4.73
5	VIAGGIO ENTERTAINMENT PVT LTD	5160000	4.52	0.00	0.00	0.00	0.00			4.52
6	WELLMAN TRADELINK PVT LTD	4700000	4.12	0.00	0.00	0.00	0.00			4.12
7	AMAZING SUPPLIERS PVT LTD	4500000	3.94	0.00	0.00	0.00	0.00			3.94
8	AMRITABHAGWATI TRADEWING PRIVATE LTD	4300000	3.77	0.00	0.00	0.00	0.00			3.77
9	ARISTO MEDIA AND ENTERTAINMENT PVT	3836481	3.36	0.00	0.00	0.00	0.00			3.36
10	IFCI FINANCIAL SERVICES LIMITED	3733235	3.27	0.00	0.00	0.00	0.00			3.27
11	GAZALA CONSTRUCTIONS PRIVATE LIMITED	3350000	2.94	0.00	0.00	0.00	0.00			2.94
12	ADAMINA TRADERS PRIVATE LIMITED	3268837	2.86	0.00	0.00	0.00	0.00			2.86
13	WESTLITE INFRAPROJECTS PRIVATE LIMITED	3250000	2.85	0.00	0.00	0.00	0.00			2.85
14	BLACK HORSE MEDIA AND ENTERTAINMENT	2500000	2.19	0.00	0.00	0.00	0.00			2.19
15	AGRATA REAL ESTATE PRIVATE LIMITED	2500000	2.19	0.00	0.00	0.00	0.00			2.19
16	ADILA TRADERS PRIVATE LIMITED	2325000	2.04	0.00	0.00	0.00	0.00			2.04
17	NIRVANA MALL MANAGEMENT CO PVT LTD	2000000	1.75	0.00	0.00	0.00	0.00			1.75
18	KOLON INVESTMENT PRIVATE LTD.	2000000	1.75	0.00	0.00	0.00	0.00			1.75
19	AANSAL SECURITIES SERVICES PVT.LTD.	1815000	1.59	0.00	0.00	0.00	0.00			1.59
20	M R SHARE BROKING PVT LTD	1705592	1.49	0.00	0.00	0.00	0.00			1.49
21	MERITORIOUS REALTY PVT LTD	1465065	1.28	0.00	0.00	0.00	0.00			1.28
22	ANVITA REAL ESTATE PRIVATE LTD.	1460825	1.28	0.00	0.00	0.00	0.00			1.28
23	ETHAN CONSTRUCTIONS PRIVATE LIMITED	1390136	1.21	0.00	0.00	0.00	0.00			1.22
	TOTAL	82029085	71.89	0.00	0.00	0.00	0.00			45.89

For SANGUINE MEDIA LIMITED

PLACE CHENNAI
DATE 07/04/2014

Director



SANGUINE MEDIA LIMITED

(1)(c)(ii) Statement showing holding of securities (including shares, warrants, convertible securities) of persons (together with PAC) belonging to the category "Public" and holding more than 5% of the total number of shares of the company

Sr. No.	Name of the shareholder	Number of shares	Shares as a percentage of total number of shares {i.e., Grand Total (A)+(B)+(C) indicated in Statement at para (I)(a) above}	Details of warrants		Details of convertible securities		Total shares (including underlying shares assuming full conversion of warrants and convertible securities) as a % of diluted share capital
				No. of warrants held	As a % total number of warrants of the same class	Number of convertible securities held	As a % total number of convertible securities of the same class	
1	SHRIRAM CREDIT COMPANY LIMITED	8120000	7.11	0.00	0.00	0.00	0.00	7.11
2	RELIGARE FINVEST LTD	7334285	6.43	0.00	0.00	0.00	0.00	6.43
3	DHANLAXMI COTEX LTD.	5914629	5.18	0.00	0.00	0.00	0.00	5.18
	TOTAL	21368914	18.72	0.00	0.00	0.00	0.00	18.72

(1)(d) Statement showing details of locked-in shares

Sr. No.	Name of the shareholder	Number of locked-in shares	Locked-in shares as a percentage of total number of shares {i.e., Grand Total (A)+(B)+(C) indicated in Statement at para (I)(a) above}	Promoter / Promoter Group / Public
1	NIL	NIL	NIL	NIL
	TOTAL	0	0.00	0

PLACE CHENNAI
DATE 07/04/2014

For SANGUINE MEDIA LIMITED

Director



SANGUINE MEDIA LIMITED

(II)(a) Statement showing details of Depository Receipts (DRs)

Sr. No.	Type of outstanding DR (ADRs, GDRs, SDRs, etc.)	Number of outstanding DRs	Number of shares underlying outstanding DRs	Shares underlying outstanding DRs as a percentage of total number of shares {i.e., Grand Total (A)+(B)+(C) indicated in Statement at para (I)(a) above}
1	NIL	NIL	NIL	NIL
TOTAL		0	0	0.00

(II)(b) Statement showing holding of Depository Receipts (DRs), where underlying shares held by "promoter/promoter group" are in excess of 1% of the total number of shares

Sr. No.	Name of the DR Holder	Type of outstanding DR (ADRs, GDRs, SDRs, etc.)	Number of shares underlying outstanding DRs	Shares underlying outstanding DRs as a percentage of total number of shares {i.e., Grand Total (A)+(B)+(C) indicated in Statement at para (I)(a) above}
1	NIL	NIL	NIL	NIL
TOTAL			0	0.00

For SANGUINE MEDIA LIMITED

PLACE **CHENNAI**
DATE **07/04/2014**

Director

